

# **SOSEN LED Driver, Your Smart Choice**

## **Specifications**

## **SS-CON2 LED Driver Power Dimming Module**

Model: SS-CON2

Description: LED Driver Power

**Dimming Module** 

Rev.: V00

Release Date: 2022-03-24





#### **Features:**

- Easy and fast connection
- Precise dimming
- Universal network interface for easy control
- Warranty: 2 years

## **Description:**

SS-CON2 products provide gear dimming and network interface connection services for LED drive power. Gear dimming has 0%, 25%, 50%, 75%, 100% five gears, which is beneficial to provide customers with plant lighting and indoor lighting required dimming requirements. The network interface is suitable for RJ11, RJ14, RJ25 plugs, which can be used for dimming and programming and the connection is convenient and quick.

#### **Applications:**

Plant lighting, Indoor lighting

#### **Environmental Requirements**

Parameter	Min.	Тур.	Max.	Remark
Operating Temperature(Tcase)	-20°C	25℃	+60°C	
Storage Temperature	-20°C	25℃	+85°C	
Operation Humidity	10%RH		90%RH	
Storage Humidity	5%RH		95%RH	
Altitude	-65m		3000m	


**3**: 86-755-29358800

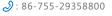
**(** : 86-755-29358816 😂: www.sosen.com



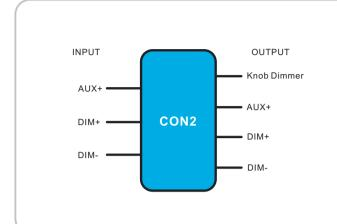
## Programming connection diagram:

Programming could be completed by off-line mode either without turn on the driver nor without PC, other than the traditional on-line mode.





#### **Mechanical Characteristics**

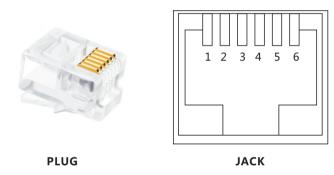


#### **DIM Input Cable:**

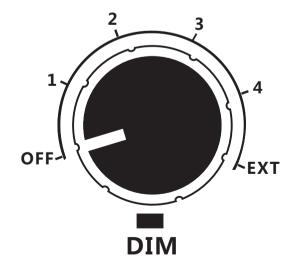
UL model: M12 self-locking 4-pin combination, 22mm, UL1569/22AWG

#### **DIM/Programming Cable:**

Knob Dimmer, RJ25 port



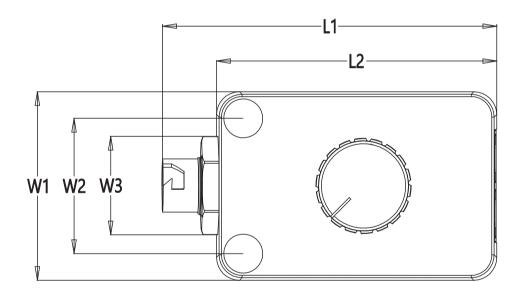
RJ25 PIN	Definition	
1&6	VPP+	
2&5	DIM+	
3&4	DIM-	

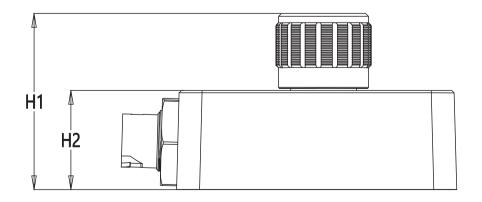


Switch	Definition	
OFF	Dim to off	
1	25%Ioset	
2	50%Ioset	
3	75%Ioset	
4	100%Ioset	
EXT	External Dimming	

#### **Mechanical Characteristics**

Name Description	Standard Code	mm(In.)	
Case Width	W1	41.8(1.65)	
Case Height	H1	38.5(1.52)	
Case Height	H2	21.6(0.85)	
Overall Length	L1	73(2.87)	
Mounting Hole Length	L2	61.8(2.43)	
Mounting Hole Width	W2	29.5(1.16)	
Mounting Hole Width	W3	21.5(0.85)	







#### **Assembly Tips**

1. The RJ25 port is non-waterproof, please pay attention to the damp and wet environment and avoid water entering into the LED driver affecting the normal operation.

#### **Package**

- Outside carton dimension: L×W×H =437mm×267mm×178mm;
- 100PCS/Carton:
- Net weight/Piece: 0.037kg; Gross weight/Carton: 5.2kg;
- Please refer to the product name, model number, manufacturer identification, QC PASS, manufacturing date on the package.

#### **Transportation**

Packaging is designed suitable for transportation by trucks, vessels and flights. The products should be avoided direct sunlight and rain, loaded/unloaded with caution.

#### Storage

The product storage meets the standard of the GB 3873 - 83.

Products should be rechecked if stored for over 1 year before assembly.

#### **RoHS**

Products comply with RoHS Directive (2011/65/EU) and amendment 2015/863/EU.

## **Revision History**

Description of Update	Updated Date	Remark
Original Release	2022/03/24	

**3**: 86-755-29358800

**(m)**: 86-755-29358816